DELIVERING ENERGY TO BUILD THE NATION

September 2016

www.adaro.com

adaro PT Adaro Energy, Tbk.

Disclaimer

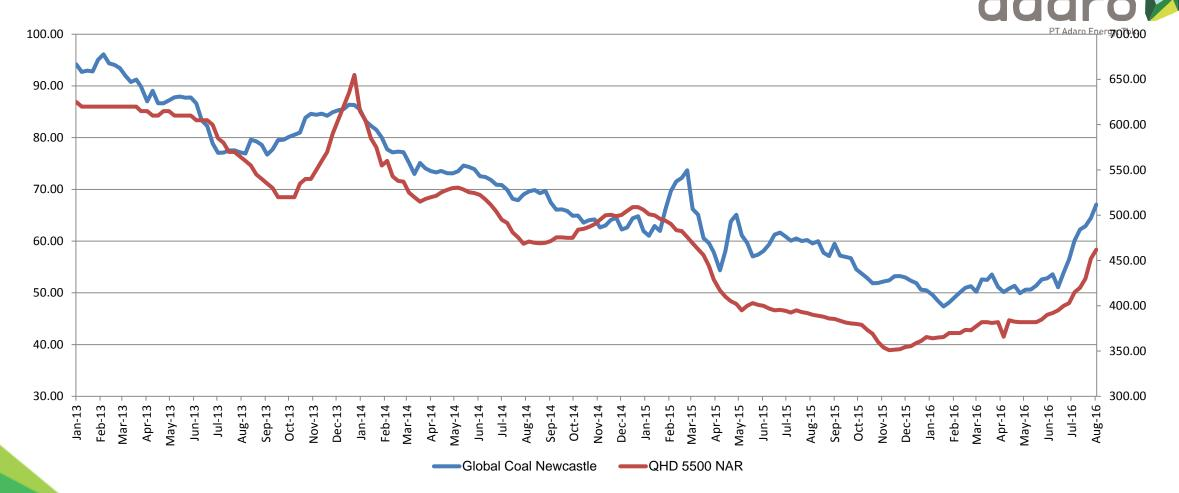


These materials have been prepared by PT Adaro Energy (the "Company") and have not been independently verified. No representation or warranty, expressed or implied, is made and no reliance should be placed on the accuracy, fairness or completeness of the information presented or contained in these materials. The Company or any of its affiliates, advisers or representatives accepts no liability whatsoever for any loss howsoever arising from any information presented or contained in these materials. The information presented or contained in these materials is subject to change without notice and its accuracy is not guaranteed.

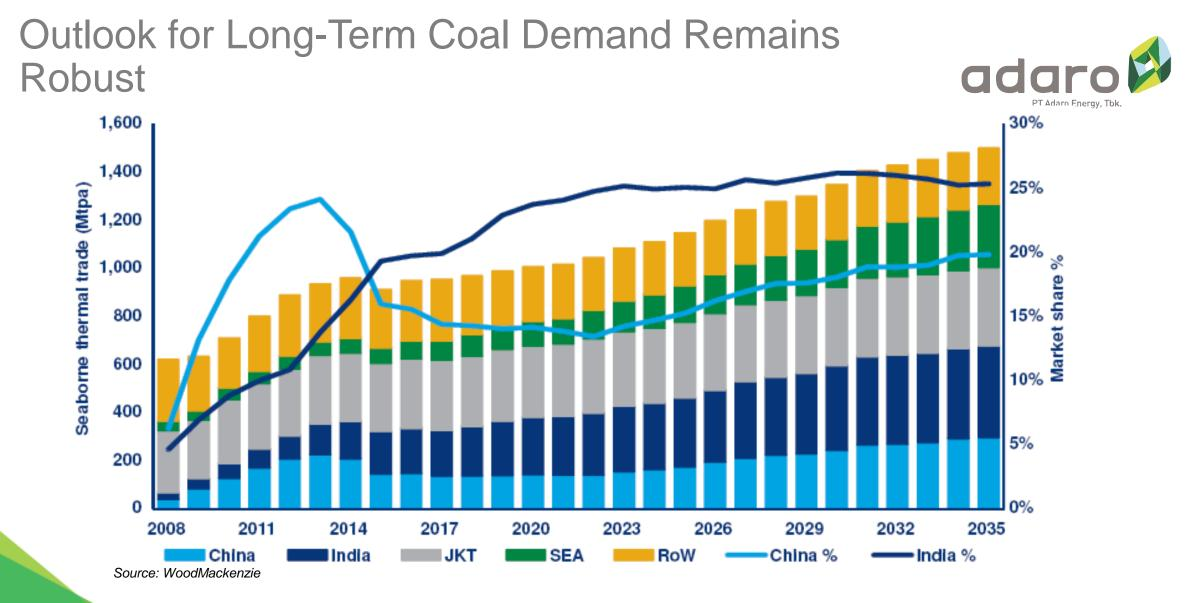
These materials contain statements that constitute forward-looking statements. These statements include descriptions regarding the intent, belief or current expectations of the Company or its officers with respect to the consolidated results of operations and financial condition of the Company. These statements can be recognized by the use of words such as "expects," "plan," "will," "estimates," "projects," "intends," or words of similar meaning. Such forward-looking statements are not guarantees of future performance and involve risks and uncertainties, and actual results may differ from those in the forward-looking statements as a result of various factors and assumptions. The Company has no obligation and does not undertake to revise forward-looking statements to reflect future events or circumstances.

These materials are for information purposes only and do not constitute or form part of an offer, solicitation or invitation of any offer to buy or subscribe for any securities of the Company, in any jurisdiction, nor should it or any part of it form the basis of, or be relied upon in any connection with, any contract, commitment or investment decision whatsoever. Any decision to purchase or subscribe for any securities of the Company should be made after seeking appropriate professional advice.

China's Production Cut Has Supported Coal Price



- Seaborne thermal coal prices are now being driven more by Chinese domestic market price than by traditional buyers, such as the Japanese Power Utilities.
- Following China's government efforts to reform supply, the Chinese market has experienced supply tightness which has encouraged more imports.



- Global thermal coal markets will continue to be driven by electrification in the developing world, where scalable and economic alternatives are limited.
- Increased potential from Southeast Asia, North Asia and India.

... Especially Demand from Southeast Asia



Total

600 Mt

73

259

268

2030

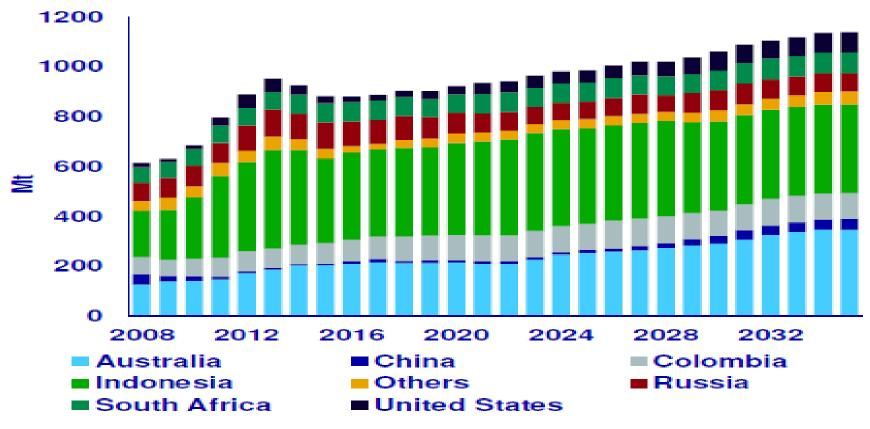


Source: WoodMackenzie Energy Market Service, IEA SEA Energy Outlook, Adaro Analysis

Imports

Where Will the Supply Come From?

Seaborne coal supply by country (Mt)



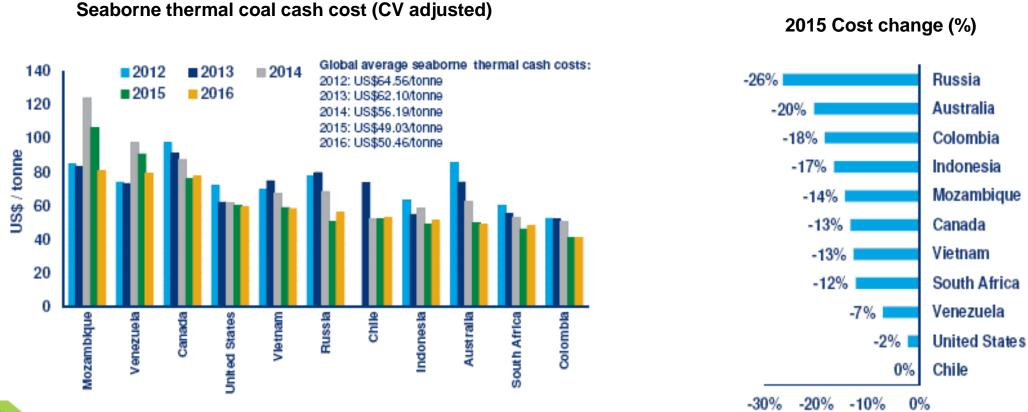
adaro PT Adaro Energy, Tbk.

Source: WoodMackenzie

- Along with the improvement of Indonesia's domestic demand, its share in the seaborne market will fall.
- Higher coal price is required to encourage production from Australia.

As Margins Become Tighter, Miners Continue to Cut Their Cost...

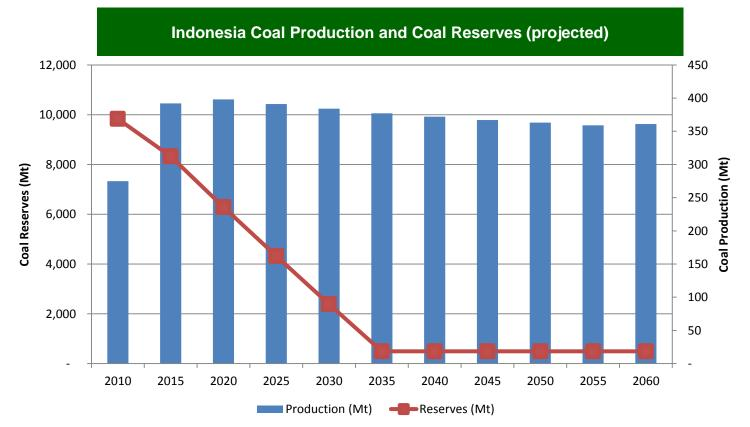




Source: Wood Mackenzie, Dataset: November 2015, "Nominal terms"

Cost reductions are more apparent for countries with costs in local currencies. Thus several coal producers are still able to increase production. With Significant Coal Projects in the Pipeline, Indonesia Has to Prioritize Domestic Demand





Source: Supplying and Financing Coal-Fired Power Plants in the 35 GW Programme – a study by APBI (ICMA) and PwC, 2016

 A survey on Indonesia's top 15 coal companies shows that Indonesia's reserves are limited and may not be enough to fulfill demand in the long-term.



Snapshot of Adaro Energy

Who is Adaro Energy?

- Among the largest single-concession coal producers in the southern hemisphere
- Top 5 thermal coal exporter globally
- Major supplier to Indonesia's domestic markets
- One of the world's lowest-cost coal producers
- Envirocoal is an environmentally friendly coal
- Vertically integrated business model
- Strong credit profile
- High visibility of future earnings
- Reputable and experienced management and controlling shareholders



Production	 2013A: 52.3 Mt 2014A: 56.2 Mt 2015A: 51.5 Mt
Envirocoal	 Sub-bituminous, medium calorific value, ultra-low pollutants Trademark registered in many jurisdictions
Customers	 More than 50 customers in 12 countries Blue-chip power generation utilities
Pricing	 Fixed price and about 1/3 index-linked Adjustment for heat content
JORC reserves / resources	 Reserves: 1.1 Bt as of YE2014 Resources: 12.8 Bt (includes option to control 7.9 Bt) as of YE2013
Location	 South, East and Central Kalimantan, South Sumatra
Credit Rating	■ BBB- (JCR)

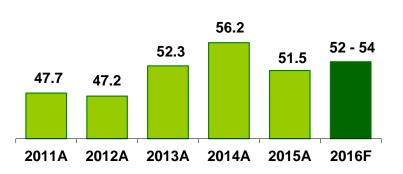
Operational and Financial Highlights



OPERATIONAL	1H 2016	1H 2015	% Change
Production (Mt)	25.86	25.88	0%
Sales (Mt)	27.13	26.59	2%
OB removal (Mbcm)	111.23	136.35	-18%
FINANCIAL (US\$ millions, unless indicated)	1H 2016	1H 2015	% Change
Net Revenue	1,176	1,399	-16%
Core Earnings	170	148	15%
Operational EBITDA	397	381	4%
Cash	828	688	20%
Net Debt to Equity (x)	0.20	0.31	-
Net Debt to LTM EBITDA (x)	0.94	1.37	-
Free Cash Flow	178	176	1%
Cash from Operations to Capex (x)	5.12	6.32	-

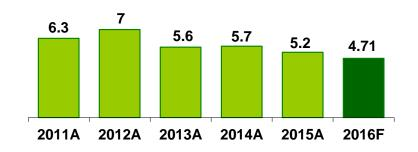
2016 Guidance Remains Unchanged



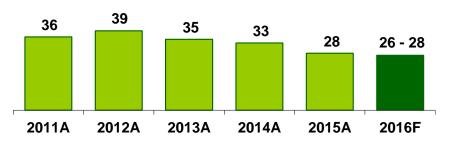


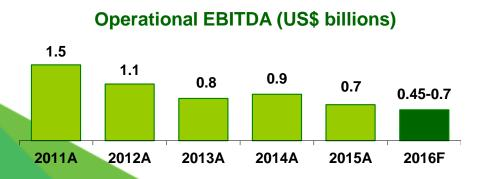
Coal Production (Mt)

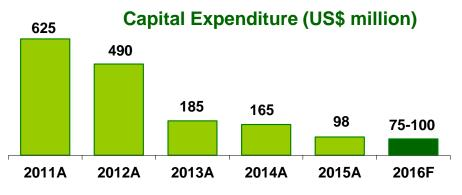
Consolidated Planned Strip Ratio (bcm/t)



Coal Cash Cost (ex-royalty, US\$/t)



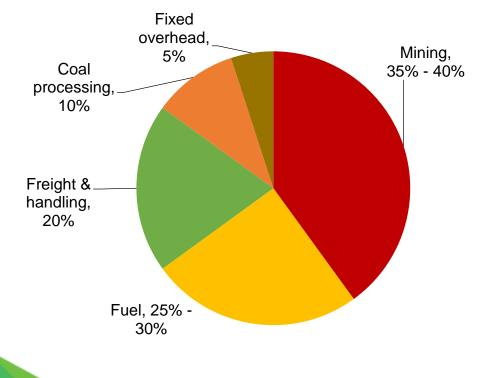


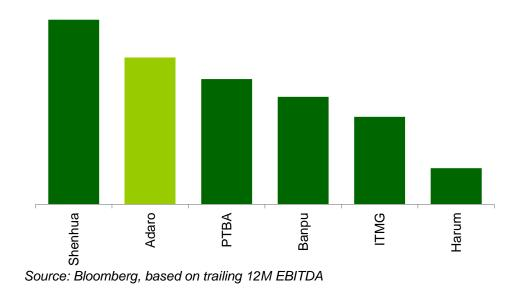




Adaro's Estimated Coal Cash Cost Breakdown (1H16)

Operational EBITDA Margin

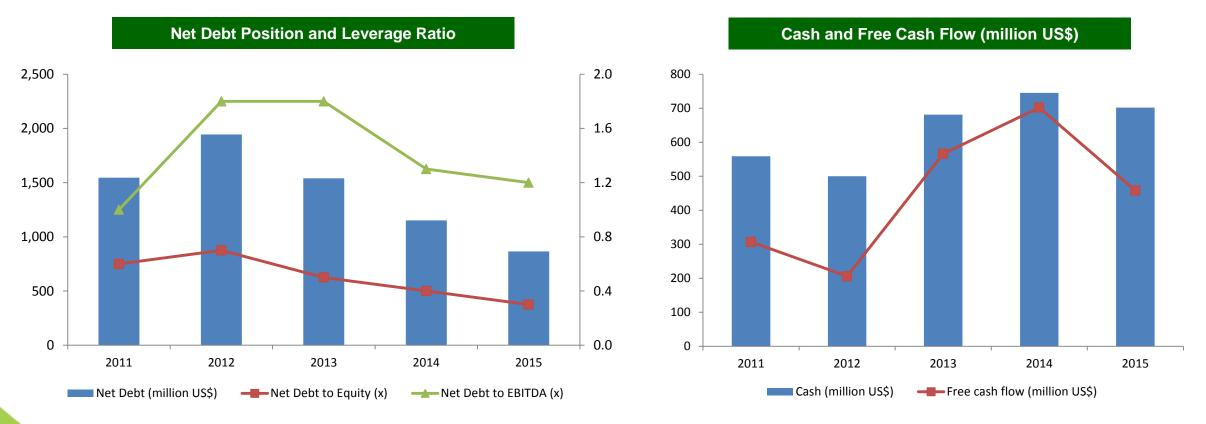




Adaro has one of the highest EBITDA margin among thermal coal peers

Solid Balance Sheet and Strong Cash Generation





- Focus on deleveraging.
- Healthy balance sheet, strong capital structure and cash preservation.
- Investment grade rating (BBB-) from Japan Credit Rating Agency with a STABLE outlook.

Creating Sustainable Value

Three engines of growth integrating pit-to-power



Adaro Energy (AE)

Adaro Indonesia (Al) Coal mining, S Kalimantan100% Coal mining and hauling contractorSaptaindra Sejati (SIS) Coal mining and hauling contractor100% Perkasa (MBP) Barging & shiploading100% Maritim Barito Perkasa (MBP) Barging & shiploadingMakmur Sejahter (MSW) Operator of 2x30M mouth power plant KalimantanMustika Indah Permai (MIP) Coal mining, S Sumatra75%Jasapower Indonesia (JPI) Operator of overburden crushe and conveyor100%Sarana Daya Mandiri (SDM) Dredging & maintenance in Barito River mouth51.2%Makmur Sejahter (MSW) Operator of 2x30M mouth power plant KalimantanBukit Enim Energi (BEE) Coal mining, S Sumatra61%Adaro Eksplorasi Indonesia (AEI) Mining exploration100%Indonesia Multi Purpose Terminal (IMPT) Port management & terminal operator100%Tanjung Power In (TPI) Partner in 2x100M Plant project in S. KalimantanBhakti Energi Persada (BEP) Coal mining, E Kalimantan10.2%Adaro Mining Technologies (AMT) Coal research & development100%Indonesia Bulk Terminal (IBT) Coal terminal & fuel storage100%Tanjung Power In (TPI) Partner in 2x100M Plant project in S. Kalimantan	IW mine- in S. r (BPI) 34% JW power in Central donesia 65%









*Simplified Corporate Structure

Adaro Coal Mining





Deepening Coal Product Portfolio Across Indonesia

Adaro has 12 billion tonnes (Bt) of coal resources (including option to acquire 7.9 Bt) and 1.1 Bt of coal reserves.

Note: Reserves and Resources numbers above are before taking into account AE's equity ownership

Adaro Indonesia: Existing, S Kalimantan sub-bituminous Resources 4.9Bt Reserves 900Mt

Balangan: S Kalimantan sub-bituminous Resources 172Mt

MIP: 75% stake S Sumatra sub-bituminous Resources 288Mt Reserves 254 Mt BEE: 61.04% stake *S Sumatra sub-bituminous* Geological study phase

9.40 1.74

BEP: 10.22% stake with option to acquire 90% *E Kalimantan sub-bituminous* Resources 7.9Bt

Low Rank

High Rank

Medium Rank

Very High Rank

5

29.02

IMC: 100% *C Kalimantan Metallurgical coal* Resources 1.27Bt*

* Due to additional drilling and updated model, IMC increased resources to 1.27 Bt from 774 Mt. Source: BHP Billiton Annual Report 2013, page 76-77

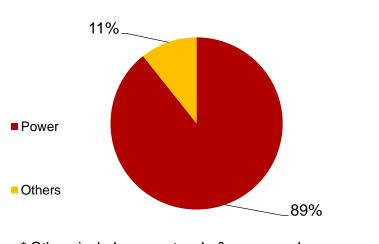
Kalimantan: Resources: 85.25 Bt Reserves: 14.80 Bt

Indonesian Coal: Resources 160.65 Bt Reserves 28.02 Bt

Sumatra: Resources 75.03 Bt Reserves 13.22 Bt

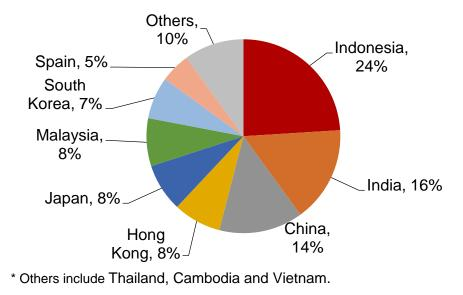
Diversified Customer Base





Customer type by % volume (1H16)





* Others include cement, pulp & paper, and industrial

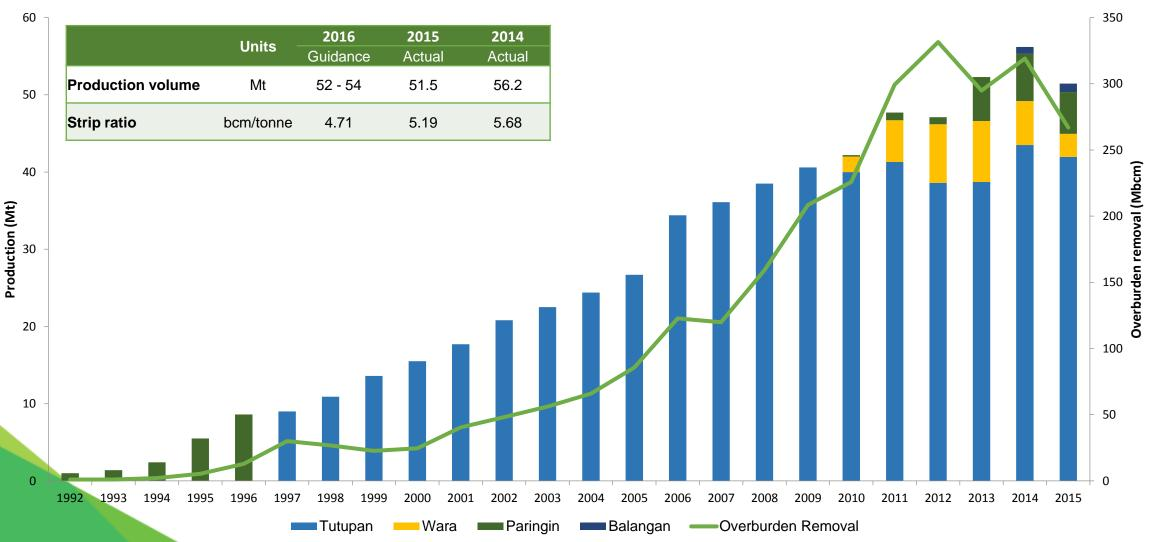
Most customers are sovereign backed power companies, and with over 50% have had a relationship of more than 10 years

- Average length of coal supply agreement is 5 years.
- Many of our contracts are reset annually, with a combination of negotiated, fixed and index-linked pricing.

Strong relationship with many blue-chip investment-grade clients mitigates risk

Strong Production Track Record





Our Reliable Coal Supply Chain

Most of Adaro's coal come from the deposits in South Kalimantan mined by AI. The physical mining and transporting of coal to customers is done by contractors appointed by AI. We tightly control this coal supply chain by using a subsidiary company at each stage as one of the dominant contractors.



Al mining area, with coal extracted from the Tutupan, Wara & Paringin pits



AI performs mining activities supported by its contractors (SIS, PAMA and BUMA).



Coal is trucked along haul road owned by AI to a port on the Barito River.



Al crushes the coal, stores it when necessary and loads it to barges at Kelanis river terminal



Coal is barged to the sea by our subsidiary MBP and thirdparty contractors.



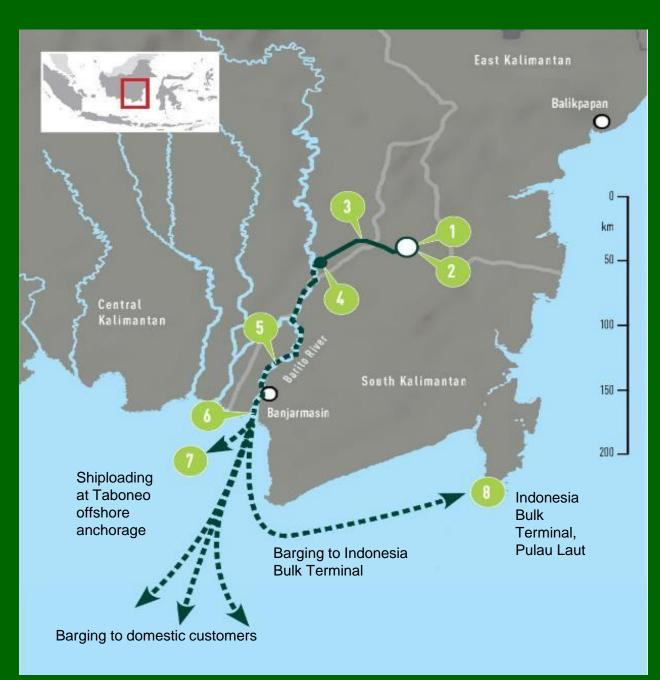
At the river mouth, our subsidiary, SDM, dredges and maintains a shipping channel



Shiploading and sea barging by MBP



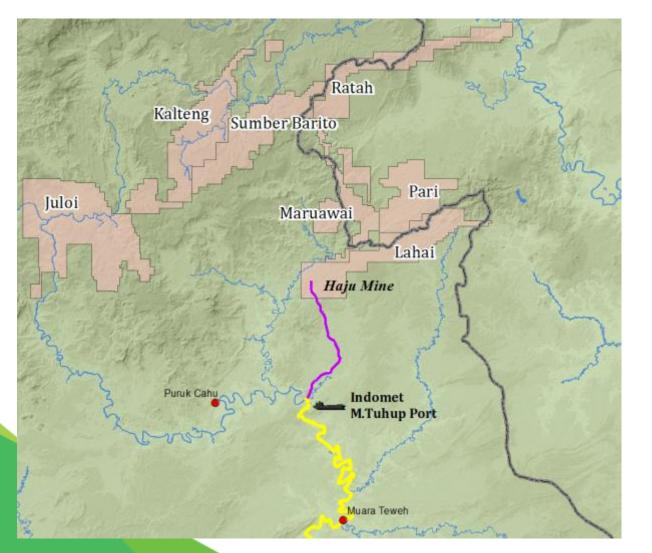
Coal terminal and fuel storage by IBT



Adaro Metallurgical Coal Asset

Indomet Coal Project (IMC) in Central and East Kalimantan





- On 6th June 2016, Adaro Energy entered into Share Sale Agreements with BHP companies with the purpose to purchase and assign all shares in 7 CCOW's in Central and East Kalimantan
- The transaction value was \$120 million for the 75% of the properties not previously owned by Adaro
- The CCOW's are reported to have metallurgical coal resources of 1.27 billion tonnes
- First coal production has started at the Haju mine which has a production capacity of 1 million tonnes a year. Coal is mined and hauled to a barge loading site at Muara Tuhup on the Barito river.

Adaro Mining Services and Logistics





Key to Operational Excellence



- Important part of our vertical integration.
- Ensures operational excellence, productivity improvement and timely reliable delivery to customers.
- We expect growing contribution from the non coal mining part of our business.
- Non coal mining contributed 42% of Adaro Energy EBITDA in 2015.
- We actively pursue third-party revenue growth from these businesses.



Highlights of Mining Services and Logistics



Name	Information
PT Saptaindra Sejati (SIS)	One of Indonesia's leading mining contractors.
	Owns more than 1,500 heavy equipment.
	FY15 overburden removal volume: 151.5 Mbcm.
	FY15 coal production volume: 29.5 Mt.
PT Maritim Barito Perkasa (MBP)	Barging and ship-loading contractor.
	 95 sets of tugs and barges with capacity of 514,200 dwt.
	 Offshore coal loading at Taboneo with capacity up to 165,000 tonnes per day via floating cranes (15,000-20,000tpd), FTU (60,000tpd) and self-loading geared vessels.
	FY15 coal transport volume: 31.1 Mt.
	FY15 coal loading volume: 35.8 Mt.
PT Sarana Daya Mandiri (SDM)	SDM dredged the Barito river channel in 2008, increasing capacity to 200Mt per year. It now manages and maintains the channel.
	 Adaro owns 51.2% of SDM, with the local port authority and local government owning the remaining interest.
PT Indonesia Bulk Terminal (IBT)	Onshore coal port and fuel facilities in Pulau Laut, South Kalimantan.
	Signed strategic partnership with PT Pertamina (Persero) in infrastructure, transportation and fuel supply.

Adaro Power





Building Our Future through Adaro Power



	2016	2017	2018	2019	2020	2021	2022	2023	2024	2025	Total
Coal-fired	3,027	1,024	3,397	17,175	4,548	1,781	400	700	500	2,250	34,802
Others	1,113	3,463	9,041	4,223	1,325	1,184	2,416	3,698	7,918	11,357	45,738
Total	4,140	4,487	12,438	21,398	5,873	2,965	2,816	4,398	8,418	13,607	80,540

Indonesia's Additional Electricity Generation Capacity (MW)

Source: RUPTL 2016 – 2025, PT PLN (Persero)

- Huge potential to tap into as in the next 10 years PLN plans to add 80.5 GW of electricity generation in Indonesia.
- Commercially and financially attractive with solid IRR and low-cost long-term project financing.
- Creates a new captive market and helps meet our domestic market obligation.
- Helps to lessen volatility in Adaro's business model.
- Extending beyond coal to gas and renewables to replicate Indonesia's energy mix.
- Currently operating a 2x30 MW mine-mouth power plant in South Kalimantan.

Central Java Power Project Reached Financial Close and has Started Construction



	Bhimasena Power Indonesia
Capacity	2x1000 MW
Stake Acquired	34%
Partner(s)	J-Power (34%), Itochu (32%)
Location	Central Java
Development Progress	 Signed 25 years PPA with PLN Total Capex: US\$4.2 billion Concluded financial closure on June 6th, 2016. Expected COD: 2020 Expected coal requirement: 7 Mtpa
Financing	Non-recourse project debt financing. Combination of ECA and commercial loan
Expected Debt vs. Equity	80:20

- Indonesia's first largest IPP to use Ultra Super-Critical (USC) boiler technology, which is environmentally friendly, highly efficient and able to burn low CV coal.
- Adaro to become main coal supplier to this project.
- Guaranteed by the Government of Indonesia through Indonesia Infrastructure Guarantee Fund.

Pipeline of Power Projects

Diversify and secure predictable long-term coal demand



	Tanjung Power Indonesia	East Kalimantan Power Project
Capacity	2x100 MW	2x300 MW
Stake Acquired	65%	49%
Partner(s)	Korea EWP (35%)	Shenhua Overseas
Location	South Kalimantan	East Kalimantan
Development Progress	 Signed PPA with PLN Expected financial close in 2H16 Expected coal requirement: 1 Mtpa 	 Signed MoU between Adaro Power, Shenhua Overseas and BEP Will use low heat value coal Pre-feasibility studies and other preparatory work in progress Will use latest, most efficient and environmentally friendly technology
Financing	Non-recourse project debt financing. Combination of ECA and commercial loan	Planned non-recourse project debt financing
Expected Debt vs. Equity	75:25	N/A



THANK YOU

www.adaro.com

This presentation is also available at www.adaro.com/investing/investor-presentations-and-events-calendar/